# **2022/2023 DESTINATION DATA**

Ifield Community College

This destination data is based on the Annual Activity Survey which includes all pupils destination as of the 1st of November 2022. Those with unknown or NEET statuses may of since established a destination.

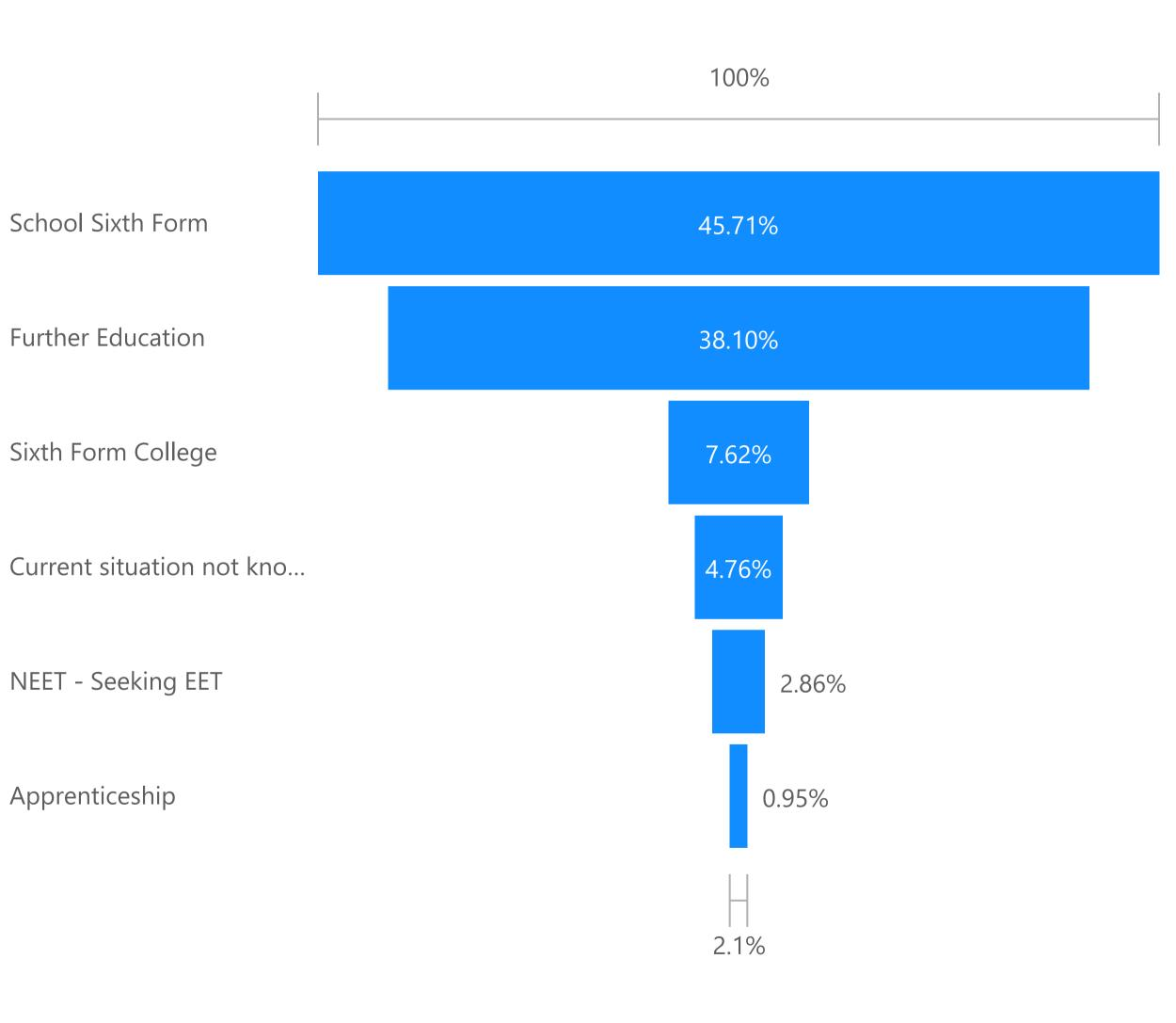
Other school/college and unknown employer destinations refers to pupils that have a EET (Education Employment Training) status however the specific establishment name is unknown.

This destination data includes the pupils EET status and actual destination, along with additional data regarding gender, ethnicity and SEN Provision.

$\checkmark$
--------------



## Destination Data by - Age 16



## Destination Data - Age 17

5	10	0%
School Sixth Form	47.9	90%
Further Education	35.9	93%
Sixth Form College	7.1	9%
Current situation not kno	4.7	'9%
Apprenticeship		1.20%
NEET - Seeking EET		1.20%
Full time education - other		0.60%
Other Training eg Private		0.60%
Part Time Employment		0.60%

1.3%



## Actual Destination

Destination	Total	% of total
Apprenticeship	3	1.10%
Chichester College Group	91	33.46%
Collyer's	20	7.35%
Current situation not known	13	4.78%
DV8	1	0.37%
East Surrey College	3	1.10%
Employment	1	0.37%
GB Met College	1	0.37%
Hazelwick School	2	0.74%
Holy Trinity C of E Secondary School, Crawley	3	1.10%
Ifield Community College	112	41.18%
NEET	p 3 1.10%   llege Group 91 33.46%   20 7.35%   ion not known 13 4.78%   1 0.37%   ollege 3 1.10%   oge 1 0.37%   ge 1 0.37%   ool 2 0.74%   of E Secondary 3 1.10%   ey 3 1.10%   nity College 112 41.18%   2 0.74% 1.10%   lege, East Sussex 2 0.74%   tholic School, 2 0.74%   ool 1 0.37%   ett Community 9 3.31%	
Other School/College	2	0.74%
Plumpton College, East Sussex	2	0.74%
St Wilfrid's Catholic School, Crawley	2	0.74%
The BRIT School	1	0.37%
Thomas Bennett Community College	9	3.31%
Trainng Provider Unknown	1	0.37%
Total	272	100.00%

## Actual Destination by Percentage

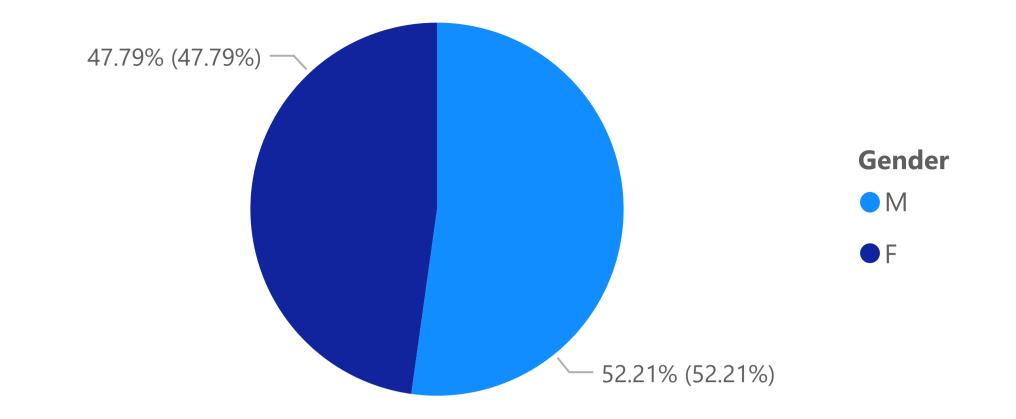
	100%
Ifield Community College	41.18%
Chichester College Group	33.46%
Collyer's	
	7.35%
Current situation not known	4.78%
Thomas Bennett Community College	3.31%
NEET	1.84%
Apprenticeship	1.10%
East Surrey College	1.10%
Holy Trinity C of E Secondary Schoo	1.10%
Hazelwick School	0.74%
Other School/College	0.74%
Plumpton College, East Sussex	0.74%
St Wilfrid's Catholic School, Crawley	0.74%
DV8	0.37%
Employment	0.37%
GB Met College	0.37%
The BRIT School	0.37%
Trainng Provider Unknown	0.37%
	H 0.9%



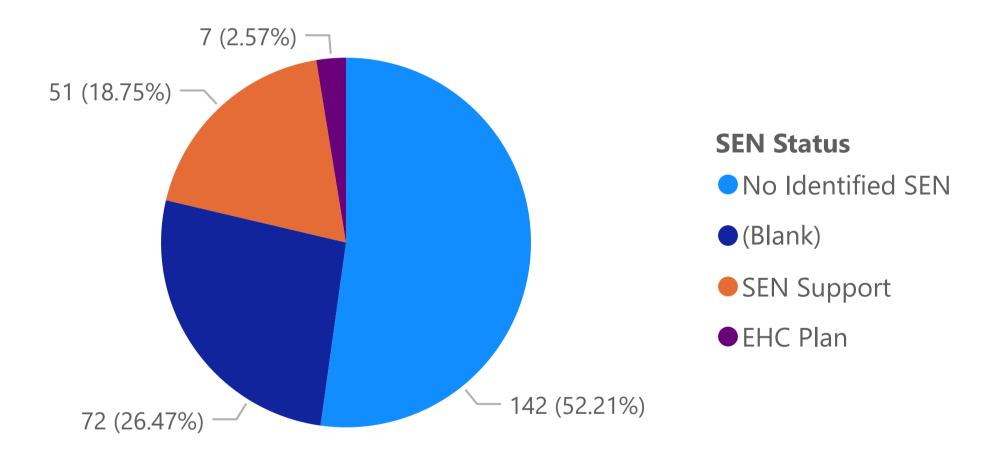
## **Destination Data by Status**

Destination Status	16	17
Apprenticeship	1	2
Current situation not known	5	8
Full time education - other		1
Further Education	40	60
NEET - Seeking EET	3	2
Other Training eg Private Training		1
Part Time Employment		1
School Sixth Form	48	80
Sixth Form College	8	12
Total	105	167

#### Gender by Percentage



## SEN Provision of Young People with destinations



## Ethnicity

der	Total	White - British	Refused or Information Not Obtained	Other	T
	130	189		82	
	142				
tal	272				